ALAMEDA COUNTY

Social Services Agency

June 2016 MONTHLY REPORT




Our Mission

To promote the economic and social well-being of individuals, families, neighborhoods and communities.

Our agency is comprised of over 2,400 individuals working collectively and in partnership with community based organizations to serve the needs of the community.







Definitions and Terms

Child Welfare

Placement Definitions

THP+FC - Transitional Housing Program for Non-Minor Dependents in extended foster care

SILP - Supervised Independent Living Placement

Guardian Home - Placement with court appointed legal guardian

Relative/NREFM - Relative / Non Relative Extended Family Member

Group Home - 24-Hour staffed residential and/or treatment facility for foster youth

Foster Family Agency - An agency that provides foster homes through a network of providers they supervise; licensed through Community Care Licensing

Foster Family Home - County sponsored foster care home

CalWORKs

Two Parent Families - Families with children living in the home with two non-disabled, natural or adoptive parents

Non-Needy Caretaker - Families with children living in the home whose natural or adoptive parents are ineligible or excluded from receiving assistance.

TANF Timed-Out - Families with children living in the home whose parents are ineligible for receiving assistance because an adult head-of-household or spouse of a head-of-household has received Federal TANF assistance for a total of 48 cumulative months

Child Only -Families with children living in the home whose parents are ineligible for receiving assistance

Total clients in Welfare to Work- All active CalWORKs adults who have been registered into the Welfare to Work (WTW) program. WTW is the mandatory employment and training program for CalWORKs adults. Clients must register for WTW unless exempted for a condition that prevents them from working. Not all registered WTW clients are actively engaged in the program, as they may be scheduled for activities that have not yet begun, between activities, or non-compliant prior to sanction.

Supported work & community experience - Includes public or private sector employment, under the close supervision of the activity provider, that helps provide basic job skills, and can help lead to eventual unsubsidized employment.

Paying jobs - Includes unsubsidized and subsidized public, private sector and self-employment.

CalFresh

Non Assistance CalFresh Individuals – Client receives CalFresh assistance but does not receive a monthly cash grant under the California Work Opportunity and Responsibility to Kids (CalWORKs) program or other state-funded program

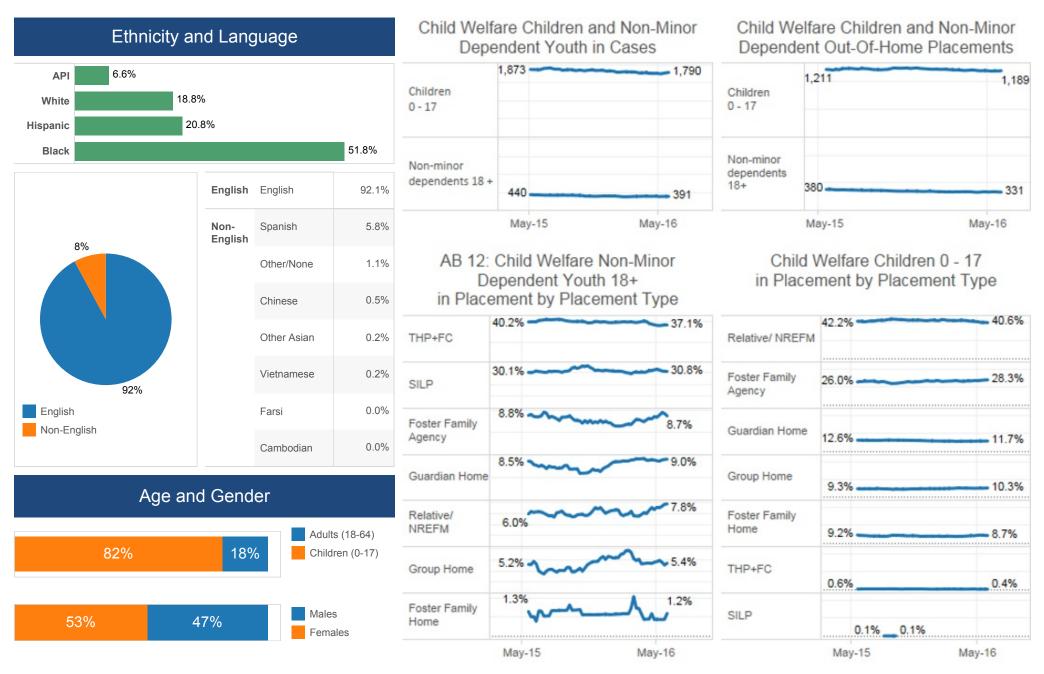
All CalFresh Individuals – All clients receiving CalFresh

Non Assistance CalFresh Caseloads- A CalFresh case in which none or less than all household members receives public assistance (e.g. cash benefit through CalWORKs).

All CalFresh Caseloads - All cases receiveing CalFresh

Child Welfare

Child Welfare (CW) provides services to improve the lives of children and families in Alameda County by serving children and youth who have experienced, or are at risk of experiencing, abuse or neglect.

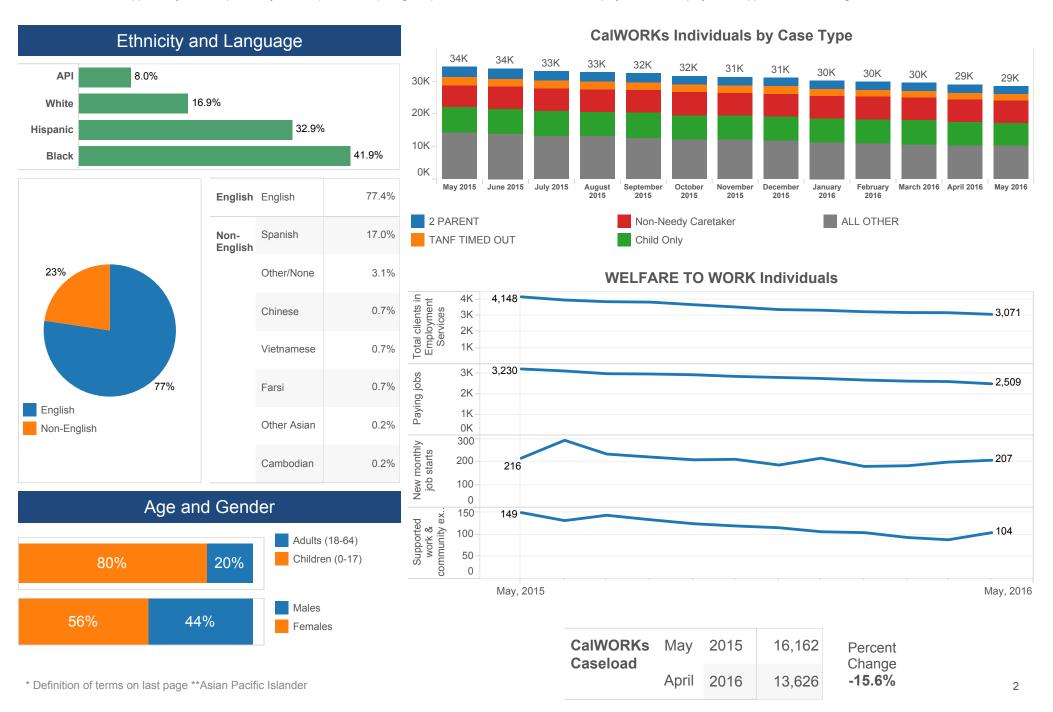


^{*} Definition of terms on last page **Asian Pacific Islander

June 2016

CalWORKs

The California Work Opportunity and Responsibility to Kids (CalWORKs) Program provides time-limited cash aid, employment and employment support services to eligible adults with children.

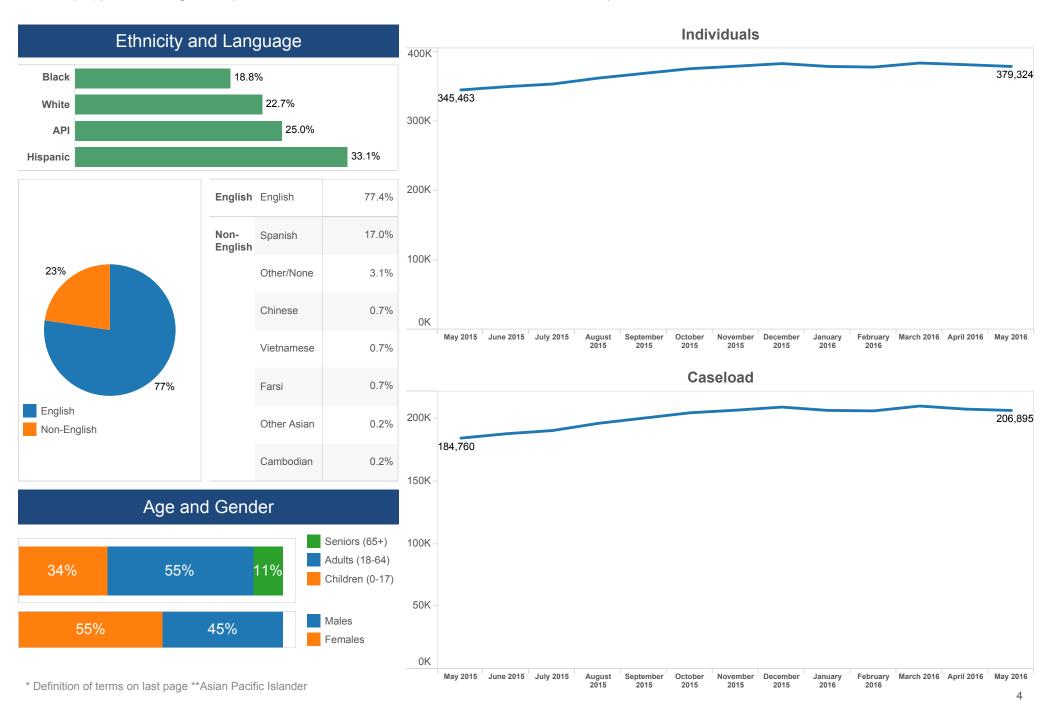


CalFresh

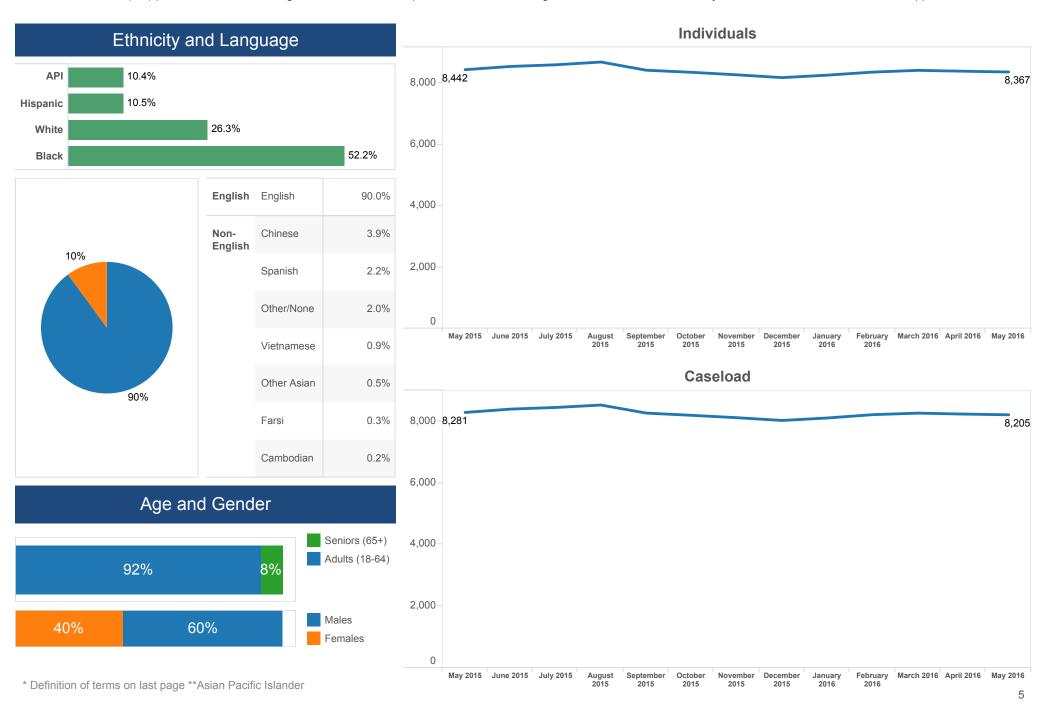
CalFresh (formerly known as Food Stamps) is California's version of the Federal Supplemental Nutrition Assistance Program (SNAP). The CalFresh Program helps to improve the health and well-being of qualified households and individuals by providing them a means to meet their nutritional needs.



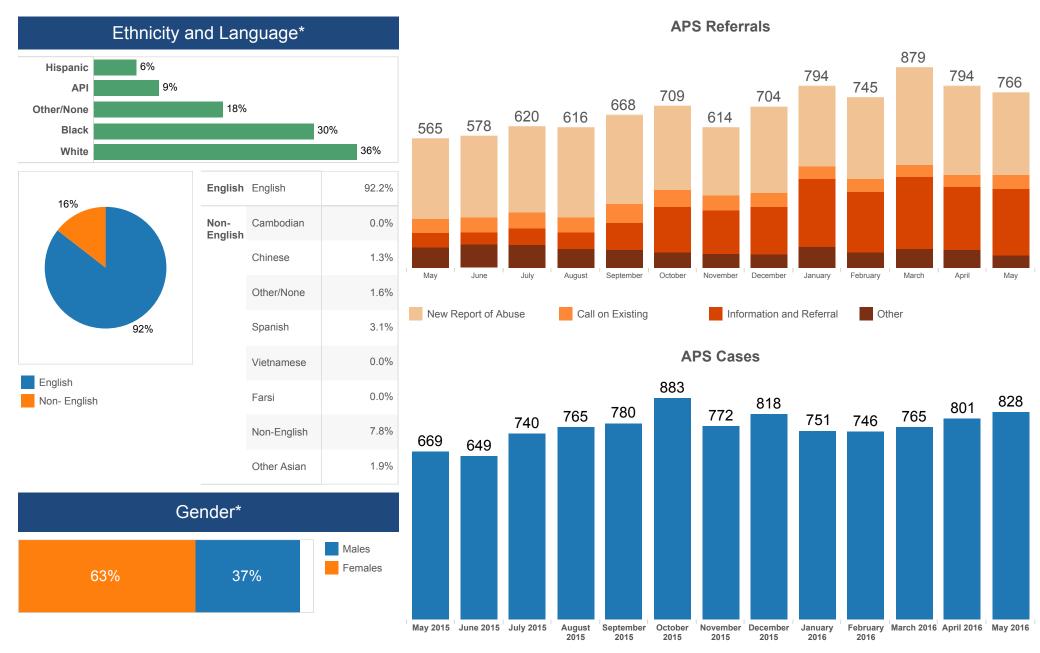
Medi-Cal (MC) provides coverage for comprehensive medical services for low-income children, families, seniors, and persons with disabilities.



General Assistance (GA) provides cash aid to indigent adults and emancipated minors who are legal residents of Alameda County and who have no other means of support.



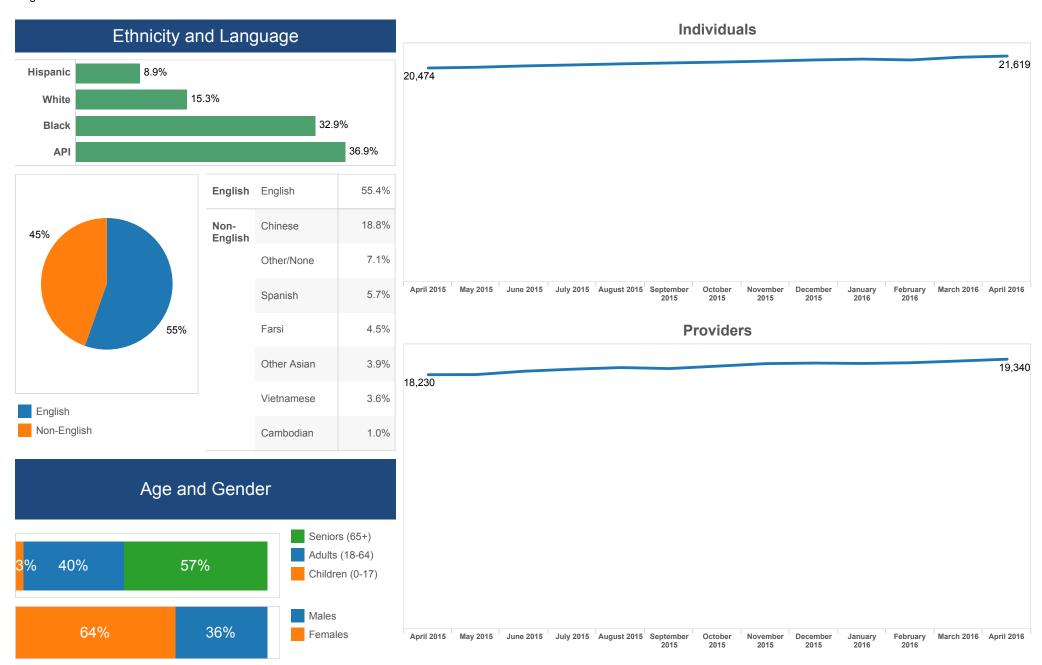
Alameda County Division of Adult Protection (DAP) consists of Adult Protective Services (APS), Office of the Public Guardian-Conservator (PG/PC), and the Public Administrator's Office (PA). Together these programs provide a continuum of services that form a safety net for vulnerable adults.



^{*} APS Ethnicity, Language, and Gender statistics referral to new referrals received in the month. ** API = Asian Pacific Islander

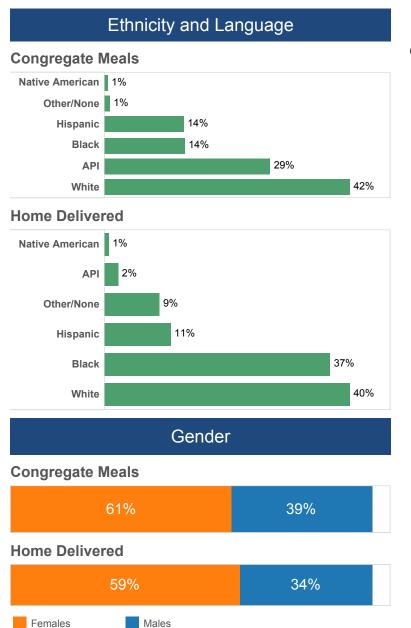
In-Home Supportive Services

IHSS provides homecare for the elderly and persons with disabilities to support them in their own homes and communities, rather than placing them in more restrictive and expensive institutional care settings.



^{*} Definition of terms on last page **Asian Pacific Islander

The Alameda County Area Agency on Aging (AAA) prevents isolation, premature institutionalization, abuse, and negative health outcomes for seniors. In partnership with County-based adult services programs and a wide network of community-based organizations, the AAA provides a continuum of care that is both responsive to seniors' needs and flexible in design.



Access to Nutritious Food

Congregate and Home Delivered Meals provide meals to Alameda County Seniors who cannot prepare or obtain nutritionally adequate meals for themselves. These meals assist clients to maintain a nutritious diet.

Total Individuals Served: 4,397





^{*} Definition of terms on last page **Asian Pacific Islander

Demographics by Program - Individuals June 2016 General CalFresh **CalWORKs** IHSS Medi-Cal Child Welfare Assistance 1.523 2.183 379,324 119,428 28,701 21,704 8,367 Total Persons All Cases In Care 42,153 11% 6.211 5.2% 0.03% 12.298 57% 7.9% 10 657 Seniors (65+) 4.4% 17% Senior Males 6.7% 0.01% Senior Females 209.034 55% 58.227 8.660 92% 18% 334 22% 49% 5.601 20% 40% 7.709 392 Adults (18-64) 7.7% 89.961 22.852 6.4% 24% 17% 4.738 57% Adult Males 4.445 12% 35.374 4.991 2.971 Adult Females 128,136 34% 54,990 46% 23.090 80% 0.01% 1.791 82% 1.189 78% 746 3% Children (0-18) 39% 2.3% 41% 17% 27.628 Child Males 39% 63,129 17% 27.363 41% Child Females **Ethnicity** 4.9% 94,975 2.304 144 6.6% 25% 18.687 16% 8% 8.012 37% 870 10% API 71.487 12.019 852 56% 19% 38,029 32% 42% 7.131 33% 4.365 52% 1,131 52% Black 19% 125,430 33% 37.557 31% 9.451 33% 1,928 9% 878 10% 453 21% 287 Hispanic 2.0% 0.3% 447 0.4% 65 0.2% 60 0.3% 48 0.6% 39 1.8% 1.101 Native American 85.959 23% 24.696 21% 4.861 17% 3.319 15% 2.204 26% 411 19% 277 18% White 1,254 0.2% Other/None 372 0.1% 12 0.01% 0% 6% 0.0% 0.1% Language 241.908 64% 84.575 22.205 77% 12.027 90% 2.011 92% 1.424 93% 71% 55% 7.527 English 137,416 36% 8,376 29% 6.496 23% 9,677 45% 840 10% 172 7.9% 99 6.5% Non-English 0.1% 0.2% 0.2% 1.0% 0.2% 0.0% Cambodian 29.668 7.8% 1,256 4.4% 215 0.7% 4,072 19% 3.9% 10 0.5% 0.2% Chinese 1.876 0.5% 180 0.6% 0.7% 4.5% 0.3% 0.0% 0.1% Farsi 81,493 21% 5,227 18% 4.868 17% 1,243 5.7% 2.2% 5.8% 5.3% Spanish 2.3% 0.0% 8.799 684 2.4% 213 0.7% 3.6% 0.9% 0.2% Vietnamese 4,405 1.2% 170 0.6% 0.2% 3.9% 0.5% 0.2% 0.1% Other Asian 2.8% 2.8% 3.1% 1,551 7.1% 171 1.1% 14 0.9% 10,615 Other/None

ndividuals b	y Program and City of Residence														June 2	2016
		Individuals*		ls*	Medi-Cal		CalFresh		CalWORKs		IHSS		General Assistance		Child Welfare	
Location	City Population	% of County	Clients	% of Pop	Clients	% of Pop	Clients	% of Pop	Clients	% of Pop	Clients	% of Pop	Clients	% of Pop	Clients	% of Po
North County	646,269	40.5%	185,942	28.8%	176,914	27.4%	68,127	10.5%	17,389	2.7%	12,269	1.90%	5,693	0.9%	679	0.119
Oakland	410,603	25.8%	151,629	36.9%	144,159	35.1%	58,850	14.3%	15,498	3.8%	10,011	2.44%	5,012	1.2%	575	0.149
Berkeley	118,780	7.4%	14,528	12.2%	13,698	11.5%	4,163	3.5%	863	0.7%	1,200	1.01%	449	0.4%	42	0.04%
Alameda	76,638	4.8%	13,917	18.2%	13,453	17.6%	3,713	4.8%	736	1.0%	787	1.03%	160	0.2%	45	0.069
Albany	18,565	1.2%	2,896	15.6%	2,795	15.1%	571	3.1%	149	0.8%	74	0.40%	11	0.1%		0.029
Piedmont	11,113	0.7%	509	4.6%	491	4.4%		0.6%		0.03%	34	0.31%		0.0%		0.029
Emeryville	10,570	0.7%	2,463	23.3%	2,319	21.9%	765	7.2%	140	1.3%	163	1.54%	56	0.5%	11	0.109
Tri-City	343,499	21.5%	62,439	18.2%	60,600	17.6%	13,585	4.0%	2,842	0.8%	3,702	1.08%	704	0.2%	158	0.059
Fremont	226,551	14.2%	35,441	15.6%	34,388	15.2%	7,306	3.2%	1,439	0.6%	2,100	0.93%	444	0.2%	85	0.049
Union City	72,744	4.6%	17,215	23.7%	16,755	23.0%	3,947	5.4%	860	1.2%	1,096	1.51%	161	0.2%	51	0.079
Newark	44,204	2.8%	9,783	22.1%	9,458	21.4%	2,332	5.3%	542	1.2%	506	1.14%		0.2%	22	0.059
Central Count	326,170	20.5%	112,514	34.5%	108,521	33.3%	31,402	9.6%	6,959	2.1%	4,680	1.43%	1,653	0.5%	388	0.129
Hayward	152,889	9.6%	63,074	41.3%	60,783	39.8%	18,383	12.0%	4,280	2.8%	2,468	1.61%	1,092	0.7%	203	0.13
San Leandro	88,441	5.5%	33,156	37.5%	31,984	36.2%	9,065	10.3%	1,927	2.2%	1,496	1.69%	401	0.5%		0.129
Cas tro Valley	61,388	3.8%	9,145	14.9%	8,845	14.4%	2,068	3.4%	387	0.6%	401	0.65%	91	0.1%		0.079
San Lorenzo	23,452	1.5%	7,139	30.4%	6,910	29.5%	1,885	8.0%	365	1.6%	315	1.34%		0.3%	30	0.139
Valley	216,684	13.6%	23,932	11.0%	23,276	10.7%	5,099	2.4%	1,134	0.5%	934	0.43%	265	0.1%	92	0.04
Livermore	85,990	5.4%	12,627	14.7%	12,231	14.2%	3,205	3.7%	746	0.9%	354	0.41%	175	0.2%	56	0.07
Pleasanton	74,850	4.7%	6,043	8.1%	5,918	7.9%	904	1.2%	173	0.2%	260	0.35%		0.1%		0.02
Dublin	55,844	3.5%	5, 262	9.4%	5,127	9.2%	989	1.8%	214	0.4%	320	0.57%	44	0.1%	20	0.049
Other	61,947	3.9%	10,090	16.3%	10,008	16.2%	1,208	2.0%	373	0.6%	113	0.18%	52	0.1%	861	1.399
County Total	1,594,569	100.0%	395,019	24.8%	379,324	23.8%	119,428	7.5%	28,701	1.8%	21,704	1.36%	8,367	1%	2,178	0.149

Source: California Department of Finance, Demographic Research Unit, California State Census Data, City/County Population Estimates 2015; Alameda County Social Services Agency, CALW IN Data Extract MR0009E, Geographic Information and Census Tract Extract

^{*}These are individuals receiving all from one or more county programs, listed by city of residence. This total does not include Adult & Aging, or add up to the total of all seven programs because individuals my be enrolled in serveral programs.

Definitions and Terms

Child Welfare

Placement Definitions

THP+FC - Transitional Housing Program for Non-Minor Dependents in extended foster care

SILP - Supervised Independent Living Placement

Guardian Home - Placement with court appointed legal guardian

Relative/NREFM - Relative / Non Relative Extended Family Member

Group Home - 24-Hour staffed residential and/or treatment facility for foster youth

Foster Family Agency - An agency that provides foster homes through a network of providers they supervise; licensed through Community Care Licensing

Foster Family Home - County sponsored foster care home

CalWORKs

Two Parent Families - Families with children living in the home with two non-disabled, natural or adoptive parents

Non-Needy Caretaker - Families with children living in the home whose natural or adoptive parents are ineligible or excluded from receiving assistance.

TANF Timed-Out - Families with children living in the home whose parents are ineligible for receiving assistance because an adult head-of-household or spouse of a head-of-household has received Federal TANF assistance for a total of 48 cumulative months

Child Only -Families with children living in the home whose parents are ineligible for receiving assistance

Total clients in Welfare to Work- All active CalWORKs adults who have been registered into the Welfare to Work (WTW) program. WTW is the mandatory employment and training program for CalWORKs adults. Clients must register for WTW unless exempted for a condition that prevents them from working. Not all registered WTW clients are actively engaged in the program, as they may be scheduled for activities that have not yet begun, between activities, or non-compliant prior to sanction.

Supported work & community experience - Includes public or private sector employment, under the close supervision of the activity provider, that helps provide basic job skills, and can help lead to eventual unsubsidized employment.

Paying jobs - Includes unsubsidized and subsidized public, private sector and self-employment.

CalFresh

Non Assistance CalFresh Individuals – Client receives CalFresh assistance but does not receive a monthly cash grant under the California Work Opportunity and Responsibility to Kids (CalWORKs) program or other state-funded program

All CalFresh Individuals – All clients receiving CalFresh

Non Assistance CalFresh Caseloads- A CalFresh case in which none or less than all household members receives public assistance (e.g. cash benefit through CalWORKs).

All CalFresh Caseloads - All cases receiveing CalFresh